

American Association of Colleges of Pharmacy Graduating Student Survey

2023 National Summary Report

August 2023

© 2023 American Association of Colleges of Pharmacy.

About the AACP Curriculum Quality Surveys

The Graduating Student, Alumni, Preceptor, and Faculty surveys were first released in 2007. These surveys were based on the Accreditation Council of Pharmacy Education's (ACPE) 2007 Standards with the intention of gathering continuous improvement data for the colleges and schools of pharmacy.

In spring 2015, the AACP Institutional Research and Assessment Committee (IRAC), AACP staff, and ACPE staff revised these curriculum quality perception surveys to accommodate changes with the release of ACPE's 2016 Standards. In 2018, IRAC decided to move the demographic questions on three of the curriculum quality surveys (Graduating Student, Preceptor, and Alumni) to the end of the survey instrument. The Faculty demographic question section was already at the end of the survey instrument.

In 2021, IRAC decided to expand the demographic questions to include additional questions on race, ethnicity, English language proficiency, and first-generation student status. In addition, a few questions were added related to awareness of student loan repayment programs. The 2022 results reflect the first administration of these revised surveys.

2023 Administration

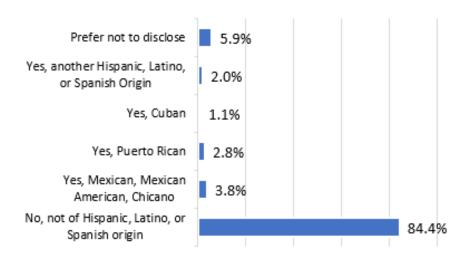
The Graduating Student Survey became available for online access in the AACP Survey System on March 27, 2023. As of August 2023, 138 colleges and schools of pharmacy that graduated students in 2023 administered the survey to their students. A total of twelve thousand, four-hundred and forty-nine (12,449) graduating students were invited to complete the survey. Eight thousand and nine-hundred and ninety-nine (8,999) graduating students submitted the survey for a total response rate of over seventy two percent (72.3%). Response rates per school ranged from over 10 percent (10.3%) to 100 percent. For more information regarding this summary report or the administration of the survey, please contact the Office of Institutional Research & Effectiveness at data@aacp.org.

2023 Highlights

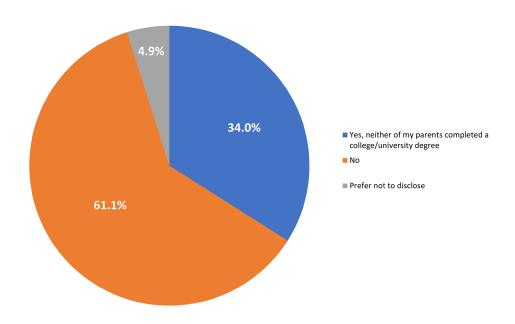
Demographics

2023 was the second year AACP administered a revised demographics section, including new questions on race, ethnicity, first-generation student status, and English language proficiency. Some demographic highlights are provided below:

81. Are you of Hispanic, Latino, or Spanish origin?



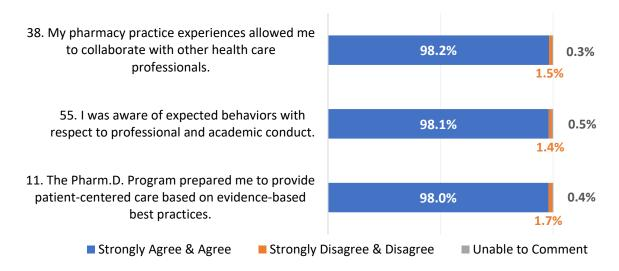
83. Do you identify as a first-generation student?



The Student Experience

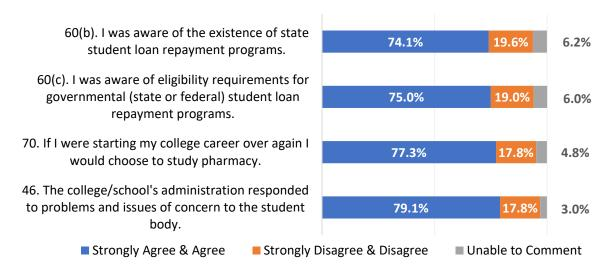
The questions with the highest level of agreement included questions 38, 55, and 11:

The statements that graduating students agreed with the most were:



The questions with the highest level of disagreement included questions 60(b), 60(c), 70, and 46:

The statements that graduating students disagreed with the most were:



2023 Graduating Student Survey National Summary Report

Total number of schools: 138 (67 public, 71 private)

Total number of responses: 8,999

Response Rate: 72.3%

Section I: Required Interprofessional Education

1. What required curricular activities (didactic or experiential) did you participate in where you had the opportunity to learn with other health professions students? (Check all that apply).

| | Response Percent | Response Total |
|----------------------------------------------------------------------------|-------------------------|----------------|
| Lectures | N/A | 6269 |
| Patient-centered case problems | N/A | 7548 |
| Clinical simulations | N/A | 6570 |
| Active engagement with patients | N/A | 5556 |
| Community projects, service learning | N/A | 4722 |
| Team skills training | N/A | 5235 |
| Online coursework | N/A | 5281 |
| Clinical Labs | N/A | 4075 |
| IPPE | N/A | 6813 |
| APPE | N/A | 8155 |
| Research or Capstone projects | N/A | 2744 |
| Other | N/A | 126 |
| Did not participate in any required interprofessional education activities | N/A | 23 |

2. With which other professions students have you had the opportunity to participate or interact in required educational activities as indicated above? (Check all that apply).

| | Response Percent | Response Total |
|----------------------------------------------------------------------------|------------------|----------------|
| Dentistry | N/A | 3021 |
| Nursing | N/A | 7620 |
| Occupational therapy | N/A | 3247 |
| Osteopathic medicine (DO) | N/A | 3433 |
| Allopathic medicine (MD) | N/A | 4784 |
| Physical therapy | N/A | 4609 |
| Physician assistant | N/A | 5204 |
| Psychology | N/A | 1270 |
| Public health | N/A | 2234 |
| Social work | N/A | 4178 |
| Veterinary medicine | N/A | 683 |
| Other | N/A | 486 |
| Did not participate in any required interprofessional education activities | N/A | 120 |

Please indicate the degree to which you agree or disagree with the statement below.

| | Strongly Agree | Agree | Disagree | Strongly Disagree | Unable to Comment |
|-----------------------------------------------------------------------------------------------------------------------------------------------------------------------------|-------------------|--------|----------|----------------------|-------------------------|
| 3. The learning experience with other professions students helped me gain a better understanding of how to be part of a multidisciplinary team to improve patient outcomes. | 44.7% | 49.0% | 3.5% | 1.4% | 1.4% |
| | (4022) | (4411) | (316) | (126) | (124) |

Section II: Professional Competencies/Outcomes/Curriculum

The Pharm.D. Program prepared me to...

Domain 1: Foundational Knowledge

| | Strongly Agree | Agree | Disagree | Strongly Disagree | Unable to Comment |
|-------------------------------------------------------------------------------------------------------------------|-------------------|--------|----------|----------------------|-------------------------|
| 4. Apply knowledge from the foundational pharmaceutical and biomedical sciences to the provision of patient care. | 47.6% | 49.5% | 1.9% | 0.5% | 0.4% |
| | (4281) | (4458) | (175) | (47) | (38) |
| 5. Apply knowledge from the clinical sciences to the provision of patient care. | 51.4% | 46.3% | 1.5% | 0.5% | 0.4% |
| | (4624) | (4169) | (131) | (41) | (34) |
| 6. Evaluate scientific literature. | 45.5% | 49.3% | 3.8% | 0.9% | 0.5% |
| | (4097) | (4441) | (338) | (82) | (41) |

Domain 2: Essentials for Practice

| | Strongly Agree | Agree | Disagree | Strongly Disagree | Unable to Comment |
|----------------------------------------------------------------------------------------------------------------------------------------------------------|-------------------|--------|----------|----------------------|-------------------------|
| 7. Provide medication expertise as part of patient-centered care. | 54.2% | 43.6% | 1.4% | 0.4% | 0.4% |
| | (4873) | (3926) | (129) | (34) | (37) |
| 8. Optimize the safety and efficacy of medication use systems (e.g., dispensing, administration, effects monitoring) to manage patient healthcare needs. | 51.3% | 45.7% | 2.1% | 0.4% | 0.4% |
| | (4618) | (4114) | (188) | (39) | (40) |
| 9. Design strategies to manage chronic disease and improve health and wellness. | 51.7% | 45.8% | 1.7% | 0.4% | 0.4% |
| | (4648) | (4122) | (156) | (35) | (38) |
| 10. Assess the health needs of a given patient population. | 47.7% | 48.8% | 2.5% | 0.4% | 0.6% |
| | (4293) | (4391) | (225) | (34) | (56) |
| 11. Provide patient-centered care based on evidence-based best practices. | 55.9% | 42.1% | 1.2% | 0.5% | 0.4% |
| | (5028) | (3788) | (108) | (43) | (32) |

Domain 3: Approach to Practice and Care

| | Strongly Agree | Agree | Disagree | Strongly Disagree | Unable to Comment |
|-----------------------------------------------------------------------------------------------------------------------|-------------------|--------|----------|----------------------|-------------------------|
| 12. Design, implement and evaluate viable solutions to patient care problems. | 48.0% | 49.2% | 1.9% | 0.4% | 0.5% |
| | (4318) | (4432) | (168) | (37) | (44) |
| 13. Use effective strategies to educate patients, healthcare professionals and caregivers to improve patient care. | 52.3% | 45.4% | 1.6% | 0.4% | 0.4% |
| | (4704) | (4082) | (141) | (34) | (38) |
| 14. Advocate for the patient best interest. | 53.4% | 43.2% | 2.2% | 0.5% | 0.6% |
| | (4809) | (3891) | (197) | (45) | (57) |
| 15. Engage as a member of an interprofessional healthcare team. | 52.8% | 44.1% | 2.1% | 0.4% | 0.5% |
| | (4753) | (3970) | (192) | (40) | (44) |
| 16. Identify cultural disparities in healthcare. | 43.4% | 49.7% | 4.9% | 0.9% | 1.1% |
| | (3909) | (4469) | (437) | (85) | (99) |
| 17. Recognize and address cultural disparities in access to and delivery of healthcare. | 43.1% | 49.3% | 5.4% | 1.0% | 1.2% |
| | (3880) | (4433) | (485) | (93) | (108) |
| 18. Effectively communicate (verbal, nonverbal, written) when interacting with individuals, groups and organizations. | 52.3% | 44.6% | 2.3% | 0.4% | 0.5% |
| | (4702) | (4010) | (204) | (40) | (43) |

Domain 4: Personal and Professional Development

| | Strongly Agree | Agree | Disagree | Strongly Disagree | Unable to Comment |
|-------------------------------------------------------------------------------------------------------------------------|-------------------|--------|----------|----------------------|-------------------------|
| 19. Examine and reflect on how my behavior and choices affect my personal and professional growth. | 51.5% | 44.3% | 2.7% | 0.7% | 0.8% |
| | (4633) | (3986) | (246) | (64) | (70) |
| 20. Accept responsibility for creating and achieving shared goals. | 51.4% | 45.1% | 2.2% | 0.6% | 0.7% |
| | (4621) | (4059) | (202) | (53) | (64) |
| 21. Develop new ideas and approaches to practice. | 43.0% | 49.6% | 5.4% | 1.0% | 1.0% |
| | (3871) | (4460) | (485) | (91) | (92) |
| 22. Act in a manner consistent with the trust given to pharmacists by patients, other healthcare providers and society. | 56.5% | 41.2% | 1.2% | 0.5% | 0.6% |
| | (5087) | (3707) | (105) | (49) | (51) |

The following statements refer to the curriculum of the Doctor of Pharmacy program at your college/school of pharmacy and/or your experiences with the curriculum.

| | Strongly Agree | Agree | Disagree | Strongly Disagree | Unable to Comment |
|------------------------------------------------------------------------------------------------------------------------------------------------------------------|-------------------|--------|----------|----------------------|-------------------------|
| 23. I developed the skills needed to prepare me for continuous professional development and self-directed life-long learning. | 53.1% | 43.6% | 2.2% | 0.4% | 0.6% |
| | (4782) | (3928) | (199) | (39) | (51) |
| 24. I was provided opportunities to engage in active learning (e.g., laboratories, recitations, student portfolios, problem-based learning, inclass activities). | 55.7% | 41.8% | 1.7% | 0.5% | 0.4% |
| | (5008) | (3761) | (149) | (42) | (39) |
| 25. Elective didactic courses permitted exploration of and/or advanced study in areas of professional interest. | 50.3% | 43.6% | 3.8% | 1.2% | 1.0% |
| | (4530) | (3927) | (345) | (110) | (87) |

Section III: Pharmacy Practice Experiences

The following statements refer to your introductory pharmacy practice experiences. Introductory pharmacy practice experiences include any rotations that occur prior to the final professional year in the curriculum and may include activities such as shadowing of practitioners, interviews with real patients, and/or service learning. Please indicate the degree to which you agree or disagree with each statement.

| | Strongly Agree | Agree | Disagree | Strongly Disagree | Unable to Comment |
|------------------------------------------------------------------------------------------------------------------------------------------------------------------|-------------------|--------|----------|----------------------|-------------------------|
| 26. My introductory pharmacy practice experiences were valuable in helping me to prepare for my advanced pharmacy practice experiences. | 37.0% | 51.0% | 9.0% | 2.5% | 0.6% |
| | (3327) | (4585) | (807) | (222) | (58) |
| 27. My introductory pharmacy practice experiences permitted my involvement in direct patient care responsibilities in both community and institutional settings. | 38.4% | 50.6% | 8.2% | 2.2% | 0.7% |
| | (3458) | (4551) | (736) | (195) | (59) |
| 28. My introductory pharmacy practice experiences were of high quality. | 35.4% | 49.8% | 10.9% | 2.8% | 1.1% |
| | (3187) | (4482) | (983) | (250) | (97) |

The following statements refer to your advanced pharmacy practice experiences. Advanced pharmacy practice experiences form the core of the final professional year of the curriculum. Please indicate the degree to which you agree or disagree with each statement.

| | Strongly Agree | Agree | Disagree | Strongly Disagree | Unable to Comment |
|------------------------------------------------------------------------------------------------------------------------------------------------------------------------------------------------------------|-------------------|--------|----------|----------------------|-------------------------|
| 29. In the community pharmacy setting, I was able to engage in direct patient care. | 58.5% | 37.0% | 3.0% | 0.9% | 0.6% |
| | (5265) | (3332) | (271) | (78) | (53) |
| 30. In the ambulatory care setting, I was able to engage in direct patient care. | 65.0% | 31.7% | 1.7% | 0.7% | 0.9% |
| | (5852) | (2856) | (149) | (60) | (82) |
| 31. In the hospital or health-system pharmacy setting, I was able to engage in direct patient care. | 54.4% | 38.0% | 5.5% | 1.4% | 0.7% |
| | (4893) | (3420) | (496) | (126) | (64) |
| 32. In the inpatient/acute care setting, I was able to engage in direct patient care. | 60.4% | 35.5% | 2.6% | 0.6% | 0.8% |
| | (5431) | (3198) | (237) | (57) | (76) |
| 33. The need for continuity of care (e.g., acute, chronic and wellness promoting patient care services) in outpatient and inpatient settings was emphasized in the advanced pharmacy practice experiences. | 55.4% | 40.8% | 2.5% | 0.6% | 0.7% |
| | (4989) | (3670) | (223) | (50) | (67) |
| 34. The variety of the available advanced pharmacy practice experience electives met my needs as a student. | 53.3% | 39.1% | 4.8% | 2.2% | 0.6% |
| | (4795) | (3519) | (434) | (198) | (53) |
| 35. I was academically prepared to enter my advanced pharmacy practice experiences. | 45.3% | 47.2% | 5.5% | 1.2% | 0.8% |
| | (4076) | (4250) | (492) | (110) | (71) |
| 36. My advanced pharmacy practice experiences were of high quality. | 53.6% | 41.8% | 3.0% | 0.8% | 0.8% |
| | (4820) | (3762) | (271) | (70) | (76) |

The following statements refer to your overall (both introductory and advanced) advanced pharmacy practice experiences. Please indicate the degree to which you agree or disagree with each statement.

| | Strongly Agree | Agree | Disagree | Strongly Disagree | Unable to Comment |
|----------------------------------------------------------------------------------------------------------------------------------------------------------------------------------------------------------|-------------------|--------|----------|----------------------|-------------------------|
| 37. My pharmacy practice experiences allowed me to have direct interaction with diverse patient populations (e.g., age, gender, socioeconomic, ethnic and/or cultural background, disease states, etc.). | 58.3% | 39.5% | 1.4% | 0.4% | 0.4% |
| | (5249) | (3552) | (126) | (39) | (33) |
| 38. My pharmacy practice experiences allowed me to collaborate with other health care professionals. | 59.4% | 38.8% | 1.1% | 0.4% | 0.3% |
| | (5342) | (3494) | (100) | (32) | (31) |

Section IV: Student Services

Please indicate the degree to which you agree or disagree with the following statements regarding student services.

| | Strongly Agree | Agree | Disagree | Strongly Disagree | Did Not Utilize |
|---------------------------------------------------------------------------------------------------------------------------------------------------------------------|-------------------|--------|----------|----------------------|-----------------------|
| 39. College/school provided access to academic advising. | 44.6% | 46.0% | 3.6% | 1.3% | 4.5% |
| | (4010) | (4143) | (326) | (113) | (407) |
| 40. College/school provided access to guidance on career planning. | 35.4% | 46.6% | 9.5% | 2.4% | 6.1% |
| | (3184) | (4197) | (853) | (217) | (548) |
| 41. College/school provided access to accommodation services as defined by the Americans with Disabilities Act (ADA). | 36.7% | 33.2% | 1.1% | 0.6% | 28.4% |
| | (3304) | (2985) | (101) | (52) | (2557) |
| 42. College/school provided access to financial aid advising. | 36.0% | 45.8% | 5.9% | 2.3% | 9.9% |
| | (3242) | (4126) | (534) | (203) | (894) |
| 43. College/school provided access to student health and wellness services (e.g., immunizations, counseling services, campus pharmacy, primary care clinics, etc.). | 43.0% | 45.3% | 3.7% | 1.4% | 6.5% |
| | (3867) | (4079) | (335) | (129) | (589) |

Section V: The Student Experience

Please consider each of the following statements with regard to your experience as a student of the college/school of pharmacy. Please indicate the degree to which you agree or disagree with each statement.

| | Strongly Agree | Agree | Disagree | Strongly Disagree | Unable to Comment |
|------------------------------------------------------------------------------------------------------------------------------------------------|-------------------|--------|----------|----------------------|-------------------------|
| 44. The college/school of pharmacy provided timely information about news, events and important matters within the college/school of pharmacy. | 38.4% | 49.9% | 8.3% | 2.5% | 0.9% |
| | (3456) | (4494) | (743) | (225) | (81) |
| 45. Information was made available to me about additional educational opportunities (e.g., residencies, fellowships, graduate school). | 43.8% | 49.1% | 4.7% | 1.5% | 0.9% |
| | (3946) | (4416) | (423) | (131) | (83) |
| 46. The college/school's administration responded to problems and issues of concern to the student body. | 31.0% | 48.1% | 12.2% | 5.6% | 3.0% |
| | (2790) | (4331) | (1101) | (505) | (272) |
| 47. I was aware of the process for raising issues with the college/school administration. | 32.3% | 48.6% | 12.4% | 3.4% | 3.4% |
| | (2911) | (4371) | (1112) | (302) | (303) |

| | Strongly Agree | Agree | Disagree | Strongly Disagree | Unable to Comment |
|----------------------------------------------------------------------------------------------------------------------------------------------------------------|-------------------|--------|----------|----------------------|-------------------------|
| 48. I was aware that student representatives served on college/school committees with responsibility for curriculum and other matters. | 41.9% | 50.2% | 4.9% | 1.7% | 1.3% |
| | (3774) | (4517) | (441) | (152) | (115) |
| 49. The college/school of pharmacy was welcoming to students with diverse backgrounds. | 48.2% | 44.8% | 2.8% | 1.4% | 2.8% |
| | (4338) | (4033) | (251) | (122) | (255) |
| 50. I know how to utilize college/school policies dealing with harassment and discrimination. | 37.4% | 47.3% | 7.9% | 1.8% | 5.6% |
| | (3363) | (4259) | (708) | (163) | (506) |
| 51. The college/school of pharmacy had processes to communicate student perspectives to the faculty or administration. | 38.9% | 49.9% | 6.0% | 2.6% | 2.6% |
| | (3498) | (4492) | (542) | (236) | (231) |
| 52. Faculty, administrators and staff served as positive role models for students. | 43.5% | 48.8% | 4.3% | 1.8% | 1.5% |
| | (3919) | (4391) | (388) | (164) | (137) |
| 53. Preceptors modeled professional attributes and behaviors. | 47.9% | 47.8% | 2.6% | 0.9% | 0.9% |
| | (4310) | (4298) | (232) | (79) | (80) |
| 54. Preceptors provided me with individualized instruction, guidance and evaluation. | 49.8% | 46.4% | 2.3% | 0.8% | 0.7% |
| | (4482) | (4176) | (207) | (70) | (64) |
| 55. I was aware of expected behaviors with respect to professional and academic conduct. | 55.9% | 42.2% | 1.0% | 0.4% | 0.5% |
| | (5029) | (3798) | (89) | (35) | (48) |
| 56. The college/school of pharmacy had an effective process to manage academic misconduct by students (e.g., plagiarism). | 40.9% | 43.5% | 5.1% | 3.3% | 7.3% |
| | (3679) | (3913) | (455) | (297) | (655) |
| 57. The college/school of pharmacy had an effective process to manage professional misconduct by students (e.g., repeated tardiness/absences, drug diversion). | 39.4% | 43.1% | 6.3% | 3.6% | 7.7% |
| | (3543) | (3875) | (564) | (328) | (689) |

| | Strongly Agree | Agree | Disagree | Strongly Disagree | Unable to Comment |
|------------------------------------------------------------------------------------------------------------------------------------|-------------------|--------|----------|----------------------|-------------------------|
| 58. The college/school's faculty and administration encouraged me to participate in regional, state or national pharmacy meetings. | 41.4% | 47.9% | 6.4% | 1.8% | 2.4% |
| | (3726) | (4314) | (579) | (165) | (215) |
| 59. The college/school of pharmacy was supportive of student professional organizations. | 47.8% | 46.4% | 2.6% | 1.3% | 1.9% |
| | (4299) | (4179) | (231) | (117) | (173) |
| 60. I was aware of opportunities to participate in research activities with faculty. | 37.2% | 46.2% | 10.9% | 3.4% | 2.2% |
| | (3350) | (4161) | (984) | (308) | (196) |
| 60(a). I was aware of the existence of federal student loan repayment programs. | 33.2% | 45.7% | 11.7% | 3.9% | 5.5% |
| | (2989) | (4112) | (1056) | (347) | (495) |
| 60(b). I was aware of the existence of state student loan repayment programs. | 31.2% | 42.9% | 14.9% | 4.7% | 6.2% |
| | (2804) | (3865) | (1345) | (425) | (560) |
| 60(c). I was aware of eligibility requirements for governmental (state or federal) student loan repayment programs. | 31.3% | 43.7% | 14.5% | 4.5% | 6.0% |
| | (2815) | (3933) | (1309) | (406) | (536) |

Section VI: Facilities, Experiential Sites and Educational Resources

The following statements refer to facilities, experiential sites and educational resources. Please indicate the degree to which you agree or disagree with each statement.

| | Strongly Agree | Agree | Disagree | Strongly Disagree | Unable to Comment |
|---------------------------------------------------------------------------------------------------------------------------------------------------------------------------------|-------------------|--------|----------|----------------------|-------------------------|
| 61. My campus learning environment was safe. | 52.6% | 43.8% | 1.7% | 0.8% | 1.0% |
| | (4736) | (3946) | (157) | (72) | (88) |
| 62. The information technology resources provided by the college/school of pharmacy and/or elsewhere on campus were conducive to learning. | 48.7% | 46.2% | 2.7% | 1.3% | 1.1% |
| | (4381) | (4156) | (247) | (120) | (95) |
| 63. The classrooms in the college/school of pharmacy or elsewhere on campus were conducive to learning. | 48.8% | 45.9% | 3.0% | 1.2% | 1.1% |
| | (4390) | (4133) | (271) | (104) | (101) |
| 64. The laboratories and other non-classroom environments were conducive to learning. | 49.6% | 45.7% | 2.2% | 1.0% | 1.5% |
| | (4462) | (4115) | (197) | (86) | (139) |
| 65. The study areas in the college/school of pharmacy or elsewhere on campus were conducive to learning. | 48.5% | 44.4% | 3.7% | 1.8% | 1.5% |
| | (4364) | (3996) | (336) | (164) | (139) |
| 66. The common spaces such as lounges, lobbies or other areas for relaxation and socialization available in the college/school of pharmacy or elsewhere on campus met my needs. | 45.5% | 44.8% | 5.4% | 2.5% | 1.8% |
| | (4094) | (4030) | (490) | (222) | (163) |
| 67. Access to educational resources (e.g., library, electronic data bases) was conducive to learning. | 53.6% | 43.0% | 1.8% | 0.8% | 0.7% |
| | (4823) | (3873) | (165) | (73) | (65) |
| 68. During pharmacy practice experiences, access to educational resources (e.g., library, electronic data bases) was conducive to learning. | 55.3% | 41.9% | 1.6% | 0.7% | 0.5% |
| | (4973) | (3770) | (143) | (65) | (48) |

Section VII: Overall Impressions

These statements refer to your overall impressions of the college/school and the profession of pharmacy. Please indicate the degree to which you agree or disagree with each statement.

| | Strongly Agree | Agree | Disagree | Strongly Disagree | Unable to Comment |
|---------------------------------------------------------------------------------------------------------------------------------------------------------------------------------------------------------------------------------------|-------------------|--------|----------|----------------------|-------------------------|
| 69. I am prepared to enter pharmacy practice. | 42.7% | 51.8% | 3.4% | 0.9% | 1.2% |
| | (3842) | (4661) | (304) | (80) | (112) |
| 70. If I were starting my college career over again I would choose to study pharmacy. | 35.3% | 42.0% | 12.4% | 5.4% | 4.8% |
| | (3180) | (3783) | (1116) | (490) | (430) |
| 71. If I were starting my pharmacy program over again I would choose the same college/school of pharmacy. (If you select disagree or strongly disagree please indicate the reason why in the comment box at the end of this section.) | 40.3% | 41.5% | 8.4% | 5.5% | 4.2% |
| | (3629) | (3736) | (755) | (497) | (382) |

Question 72 is an open-ended comment question and not included in this report.

Section VIII: Demographic Information

73. Which of the following choice(s) describes the primary area of your paid outside work experiences while in the college/school?

| | Response Percent | Response Total |
|------------------------|------------------|----------------|
| Community pharmacy | N/A | 6076 |
| Institutional pharmacy | N/A | 2722 |
| Other pharmacy related | N/A | 930 |
| Non-pharmacy related | N/A | 568 |
| I did not work | N/A | 990 |

74. If you had paid employment please indicate the approximate number of hours you worked per week.

| | Response Percent | Response Total |
|--------------------|------------------|----------------|
| Less than 10 hours | 28.9% | 2312 |
| 10 to 14 hours | 31.7% | 2538 |
| 15 to 19 hours | 22.5% | 1802 |
| 20 to 29 hours | 10.1% | 808 |
| 30 or more hours | 4.4% | 356 |
| No answer | 2.4% | 193 |

75. Please indicate any college degrees you had earned prior to entering the Doctor of Pharmacy program. (Check all that apply)

| | Response Percent | Response Total |
|-------------------------------------------------|-------------------------|----------------|
| Did not have a degree prior to entering program | N/A | 3104 |
| Associate's | N/A | 1146 |
| B.S., B.A. or Other Bachelor's | N/A | 5023 |
| Master's; please specify type: | N/A | 282 |
| JD or Other Law | N/A | 5 |
| Ph.D. | N/A | 19 |
| M.D., D.D.S. or other Professional Doctorate | N/A | 25 |
| Other Doctorate | N/A | 19 |

76(a). What are your current plans for primary employment upon your graduation from the college/school of pharmacy? (Check all that apply)

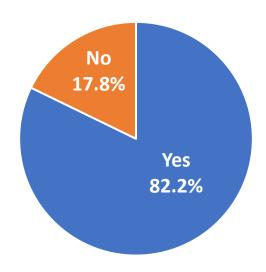
| | Response Percent | Response Total |
|-----------------------------------------------|------------------|----------------|
| Chain community pharmacy | N/A | 3636 |
| Independent community pharmacy | N/A | 1577 |
| Hospital | N/A | 4164 |
| Clinic-based pharmacy | N/A | 1455 |
| Consultant | N/A | 445 |
| Home care | N/A | 181 |
| Nursing home/Long-term care facility | N/A | 428 |
| Academia | N/A | 530 |
| Association management | N/A | 87 |
| Pharmaceutical industry | N/A | 1143 |
| Managed Care | N/A | 510 |
| Government or regulatory agency | N/A | 400 |
| Other Pharmacy Related Field; please specify: | N/A | 540 |
| Non-pharmacy related field; please specify: | N/A | 72 |
| No plans for employment in the coming year | N/A | 194 |

76(b). What are your current plans upon your graduation from the college/school of pharmacy? (Check all that apply)

| | Response Percent | Response Total |
|---------------------------------------------------|------------------|----------------|
| Pharmacy Residency Program | N/A | 3192 |
| Pharmacy Ph.D. Program | N/A | 277 |
| Master's; please specify type: | N/A | 335 |
| JD or Other Law Program | N/A | 39 |
| Other Health Professions (MD, DDS, DVM, etc.) | N/A | 87 |
| Non-Pharmacy Ph.D. Program | N/A | 55 |
| Fellowship | N/A | 557 |
| No plans for further education in the coming year | N/A | 4708 |

77. Have you borrowed money to help pay for your college expenses in the Pharm.D. degree program?

| | Response Percent | Response Total | |
|-----|------------------|----------------|--|
| Yes | 82.2% | 7399 | |
| No | 17.8% | 1600 | |



78. If you borrowed to help pay for your college expenses in the Pharm.D. degree program, please estimate how much you will owe at date of graduation:

Amounts Borrowed to Finance Pharm.D. Education



79(a). How do you describe yourself?

| | Response Percent | Response Total |
|--------------------------|------------------|----------------|
| Female | 64.1% | 5768 |
| Trans Female/Trans Woman | 0.1% | 7 |
| Male | 31.7% | 2856 |
| Trans Male/Trans Man | 0.1% | 7 |
| Other not listed above | 0.3% | 29 |
| Prefer not to disclose | 3.7% | 332 |

79(b). Do you consider yourself to be:

| | Response Percent | Response Total |
|--------------------------|------------------|----------------|
| Heterosexual or Straight | 86.0% | 7741 |
| Gay or Lesbian | 2.8% | 256 |
| Bisexual | 3.4% | 305 |
| Other not listed above | 0.7% | 67 |
| Prefer not to disclose | 7.0% | 630 |

80. Age

| | Response Percent | Response Total |
|------------------------|------------------|----------------|
| 25 or under | 43.9% | 3950 |
| 26 - 30 | 39.5% | 3555 |
| 31 - 35 | 7.6% | 685 |
| 36 - 40 | 3.1% | 282 |
| 41 - 45 | 1.5% | 131 |
| 46 - 50 | 0.5% | 42 |
| 51 or above | 0.2% | 22 |
| Prefer not to disclose | 3.7% | 332 |

81. Are you of Hispanic, Latino, or Spanish origin?

| | Response Percent | Response Total |
|--------------------------------------------------|------------------|----------------|
| No, not of Hispanic, Latino, or Spanish origin | 84.4% | 7592 |
| Yes, Mexican, Mexican American, Chicano | 3.8% | 343 |
| Yes, Puerto Rican | 2.8% | 249 |
| Yes, Cuban | 1.1% | 102 |
| Yes, another Hispanic, Latino, or Spanish Origin | 2.0% | 178 |
| Prefer not to disclose | 5.9% | 535 |

82. I identify as (check all that apply):

| | Response Percent | Response Total |
|-------------------------------------------|------------------|----------------|
| American Indian or Alaska Native | 1.0% | 91 |
| Asian | 25.9% | 2328 |
| Black or African American | 8.6% | 772 |
| Middle Eastern or North African | 5.1% | 461 |
| Native Hawaiian or Other Pacific Islander | 0.5% | 41 |
| White | 52.9% | 4760 |
| Other not listed above | 2.0% | 184 |
| Prefer not to disclose | 8.2% | 741 |

a. Respondents were able to select multiple options; therefore, percentages do not represent mutually exclusive answer choices and may not total to 100%.

83. Do you identify as a first-generation student?

| | Response Percent | Response Total |
|------------------------------------------------------------------|------------------|----------------|
| Yes, neither of my parents completed a college/university degree | 34.0% | 3059 |
| No | 61.1% | 5502 |
| Prefer not to disclose | 4.9% | 438 |

84. Which is the language you know best?

| | Response Percent | Response Total |
|------------------------|------------------|----------------|
| English | 87.5% | 7878 |
| Other | 8.8% | 788 |
| Prefer not to disclose | 3.7% | 333 |

85. How would you describe your English Language Proficiency?

| | Response Percent | Response Total |
|------------------------|-------------------------|----------------|
| Native | 72.0% | 6479 |
| Advanced | 20.5% | 1845 |
| Intermediate | 3.5% | 319 |
| Beginner | 0.2% | 18 |
| Prefer not to disclose | 3.8% | 338 |